Merton Overview and Scrutiny Pack – July 2021

1.2%

1.1%

9.3%

1.1%

2.8%

MPS Daily Dashboard

THE DATA OFFICE

Other Theft & Handling

Bicycle Theft

Shoplifting

Total

Theft from Person

129,095

21,074

43,971

50,439

244,579

79,918

24,123

33,534

31,258

168,833

Select BCU \ Borough MPS

Offences & SDs								
Crime Category	Sub Category	Offences Previous R12 -1yr	Offences Current R12	Offences % Change	SDs Previous R12	SDs Current R12	SD Rate - Previous R12	SD Rate - Current R12
TNO								
1110	TNO	891,785	775,237	-13.1%	83,710	73,606	9.9%	9.5%
	Total	891,785	775,237	-13.1%	83,710	73,606	9.9%	9.5%
Burglary	Total	81,647	55,944	-31.5%	3,814	2,898	5.5%	5.2%
Robbery	Robbery of Business Property	2,570	2,040	-20.6%	351	261	13.1%	12.8%
	Robbery of Personal Property	34,150	21,806	-36.1%	2,252	1,747	7.4%	8.0%
	Total	36,720	23,846	-35.1%	2,603	2,008	7.9%	8.4%
Robbery - Mobile Phone	Total	10,944	7,487	-31.6%	856	589	8.3%	7.9%
Theft Person - Mobile Phone	Total	25,633	21,761	-15.1%	271	201	1.2%	0.9%
VWI	VWI - Domestic Abuse	23,774	22,775	-4.2%	4,380	3,464	18.2%	15.2%
	VWI - Non Domestic Abuse	53,580	46,237	-13.7%	6,895	5,956	14.3%	12.9%
P	Total	77,354	69,012	-10.8%	11,275	9,420	15.6%	13.6%
Domestic Abuse	Total	88,192	95,091	7.8%	12,959	11,436	14.1%	12.0%
Sexual Offences	Rape	8,101	8,228	1.6%	329	352	4.4%	4.3%
6	Other Sexual Offences	12,242	13,138	7.3%	1,252	1,221	11.2%	9.3%
	Total	20,343	21,366	5.0%	1,581	1,573	8.4%	7.4%
Total Gun Crime	Total	2,232	1,465	-34.4%	387	335	20.4%	22.9%
Lethal-barrelled Gun Discharges	Total	333	236	-29.1%	53	73	17.8%	30.9%
Total Knife Crime	Total	14,928	10,540	-29.4%	2,120	1,675	15.6%	15.9%
Knife Injury Victims (U25 Non DA)	Total	1,684	1,247	-26.0%				-
Covid-19 Flagged	Total	0	1,370					- •

I & S Calls and ASB

	Pi	revious R12	Current R12	Change %
ASB Calls		401,295	413,429	3.0%
ASB Repeat Callers		10,517	13,807	31.3%
l Calls In Target S Calls In Target	84.8% 72.8%	84.3% 69.7%		

-38.1%

14.5%

-23.7%

-38.0%

-31.0%

1,437

273

4,520

6,799

569

954

275

3,124

355

4,708

1.4%

1.4%

11.3%

1.4%

3.4%



South West BCU Daily Dashboard

Select BCU \ Borough South West BCU

Offences & SDs								
Crime Category	Sub Category	Offences Previous R12 -1yr	Offences Current R12	Offences % Change	SDs Previous R12	SDs Current R12	SD Rate - Previous R12	SD Rate - Current R12
TNO	TNO	66,148	61,312	-7.3%	5,924	5,110	9.3%	8.3%
	Total	66,148	61,312	-7.3%	5,924	5,110	9.3%	8.3%
Burglary	Total	7,208	5,120	-29.0%	385	188	6.2%	3.7%
Robbery	Robbery of Business	193	149	-22.8%	37	16	19.4%	10.7%
	Property Robbery of Personal	1,743	1,340	-22.0%	132	106	8.2%	7.9%
	Property							
Robbery - Mobile Phone	Total	1,936	1,489	-23.1%	169	122	9.4%	8.2%
Theft Person - Mobile Phone	Total	455	401	-11.9%	65	42	15.4%	10.5%
VWI	Total	699	762	9.0%	2	19	0.3%	2.5%
VVVI	VWI - Domestic Abuse	1,851	1,806	-2.4%	369	258	19.0%	14.3%
	VWI - Non Domestic Abuse	4,054	3,748	-7.5%	488	425	13.5%	11.3%
	Total	5,905	5,554	-5.9%	857	683	15.5%	12.3%
(11	Total	7,044	7,294	3.5%	1,028	912	14.1%	12.5%
Sexual Offence	Rape	634	617	-2.7%	20	38	3.4%	6.2%
e 7	Other Sexual Offences	1,095	1,197	9.3%	135	129	13.1%	10.8%
7	Total	1,729	1,814	4.9%	155	167	9.6%	9.2%
Total Gun Crime	Total	130	81	-37.7%	32	19	29.1%	23.5%
Lethal-barrelled Gun Discharges	Total	19	6	-68.4%	2	3	16.7%	50.0%
Total Knife Crime	Total	968	642	-33.7%	130	111	16.3%	17.3%
Knife Injury Victims (U25 Non DA)	Total	109	75	-31.2%				- •
Covid-19 Flagged	Total	0	98		-			- •
Theft	Other Theft & Handling	7,888	5,824	-26.2%	113	59	1.7%	1.0%
	Bicycle Theft	2,846	3,157	10.9%	36	26	1.5%	0.8%
	Shoplifting	3,684	2,744	-25.5%	407	257	13.5%	9.4%
	Theft from Person	1,752	1,318	-24.8%	13	26	1.0%	2.0%
	Total	16,170	13,043	-19.3%	569	368	4.3%	2.8%

I & S Calls and ASB

	Pr	evious R12	Current R12	Change %
ASB Calls		31,817	33,101	4.0%
ASB Repeat Callers		643	930	44.6%
l Calls In Target S Calls In Target	82.1% 66.4%	82.4% 66.6%		

Merton Daily Dashboard

THE DATA OFFICE

Select BCU \ Borough Merton

5.5%

Offences & SDs								
Crime Category	Sub Category	Offences Previous R12 -1yr	Offences Current R12	Offences % Change	SDs Previous R12	SDs Current R12	SD Rate - Previous R12	SD Rate - Current R12
TNO								
	TNO	14,280	13,071	-8.5%	1,432	1,189	10.2%	9.1%
D	Total	14,280	13,071	-8.5%	1,432	1,189	10.2%	9.1%
	Total	1,619	860	-46.9%	99	29	7.8%	3.4%
	Robbery of Business Property	49	38	-22.4%	7	5	13.2%	13.2%
	Robbery of Personal Property	338	349	3.3%	28	22	8.4%	6.3%
	Total	387	387	0.0%	35	27	9.0%	7.0%
Robbery - Mobile Phone	Total	75	104	38.7%	17	7	20.5%	6.7%
	Total	102	94	-7.8%	-	-	-	-
VWI	VWI - Domestic Abuse	498	454	-8.8%	106	57	19.4%	12.6%
	VWI - Non Domestic Abuse	870	829	-4.7%	127	102	15.9%	12.3%
	Total	1,368	1,283	-6.2%	233	159	17.3%	12.4%
_	Total	1,841	1,915	4.0%	275	261	14.3%	13.6%
Sexual Offences	Rape	122	109	-10.7%	4	9	3.7%	8.3%
00	Other Sexual Offences	246	255	3.7%	62	29	32.3%	11.4%
	Total	368	364	-1.1%	66	38	22.1%	10.4%
Total Gun Crime	Total	37	25	-32.4%	6	9	20.7%	36.0%
	Total	6	4	-33.3%	1	3	20.0%	75.0%
	Total	243	171	-29.6%	34	26	17.9%	15.2%
Knife Injury Victims (U25 Non DA)	Total	27	24	-11.1%	-	-		-
	Total	0	25		-	-		- •
Theft	Other Theft & Handling	1,728	1,165	-32.6%	31	9	2.3%	0.8%
	Bicycle Theft	351	325	-7.4%	5	3	1.6%	0.9%
	Shoplifting	817	691	-15.4%	103	84	15.4%	12.2%
	Theft from Person	255	183	-28.2%	1		0.4%	. •

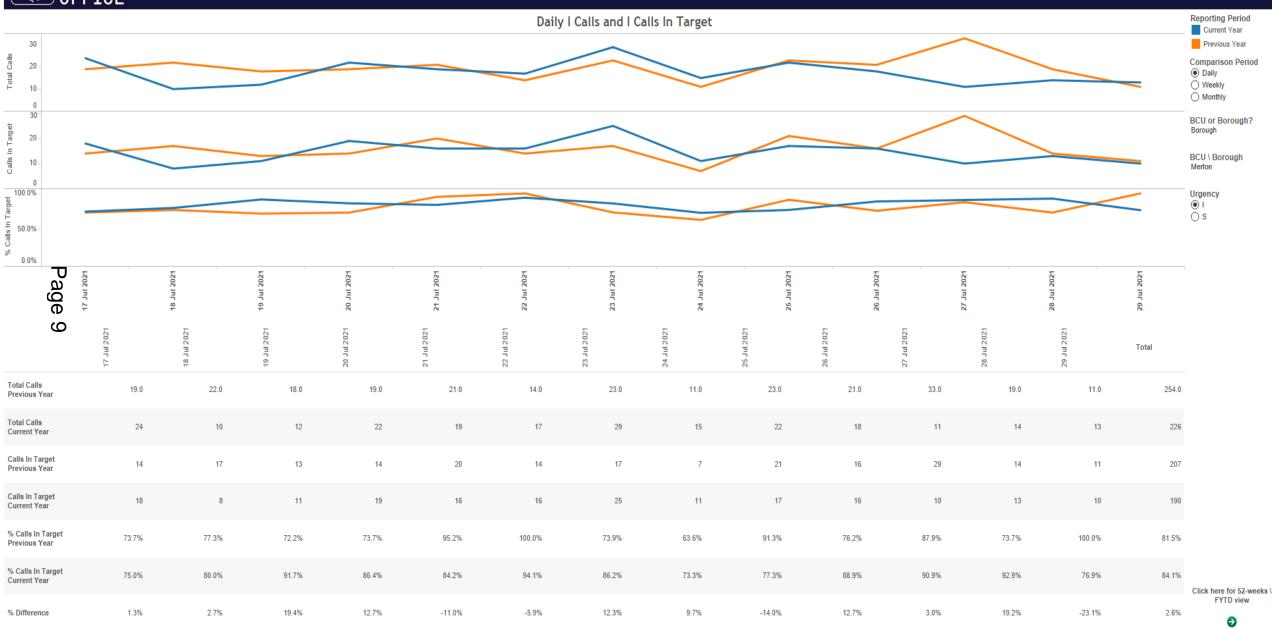
I & S Calls and ASB

	l or 3 Calls alla A3D			
	Pr	revious R12	Current R12	Change %
ASB Calls		6,6//	6,882	3.1%
ASB Repeat Callers		133	188	41.4%
l Calls In Target S Calls In Target	80.0% 61.1%	81.2% 60.5%		

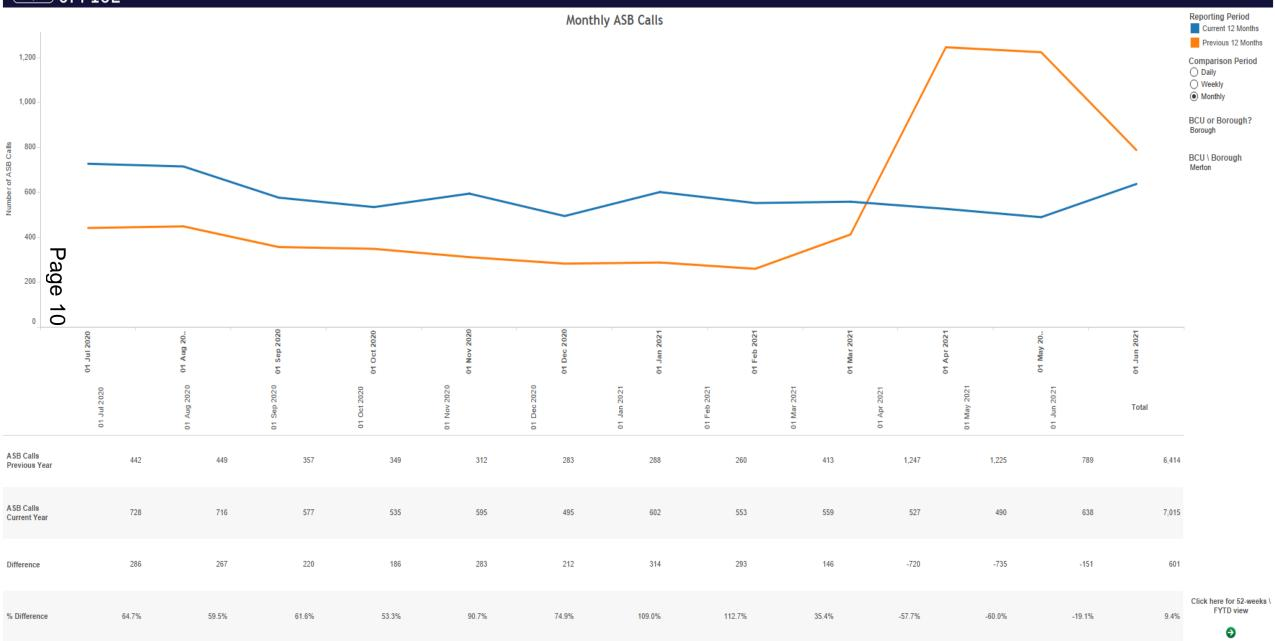
-25.0%

3,151

2,364



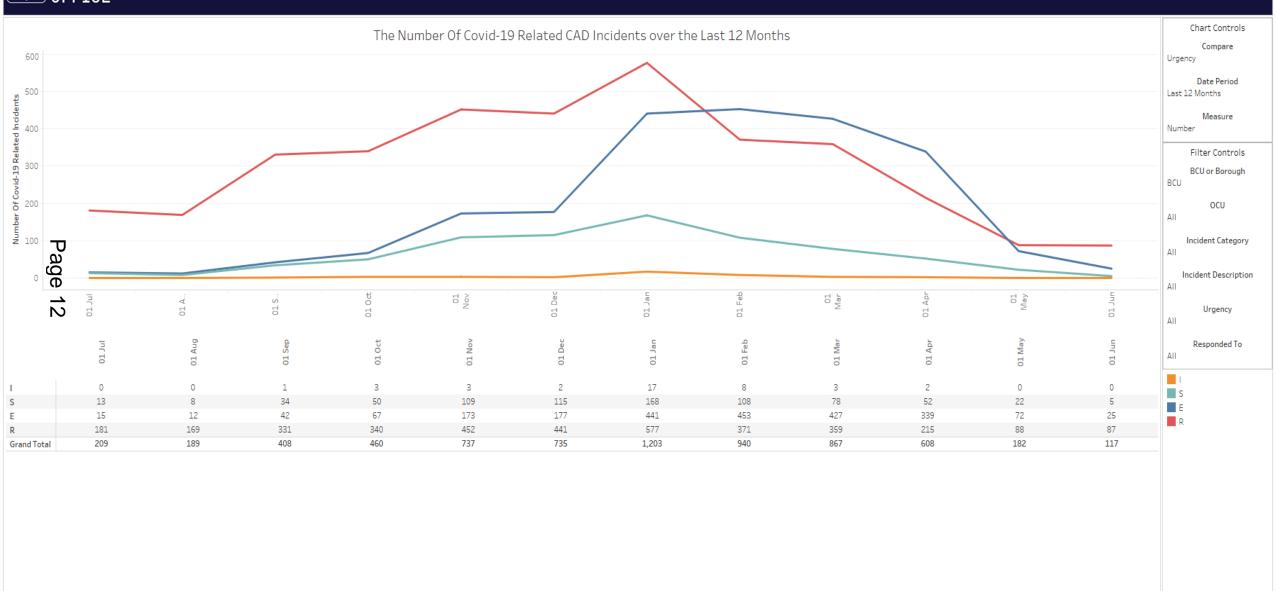




South West COVID Summary – 12 months





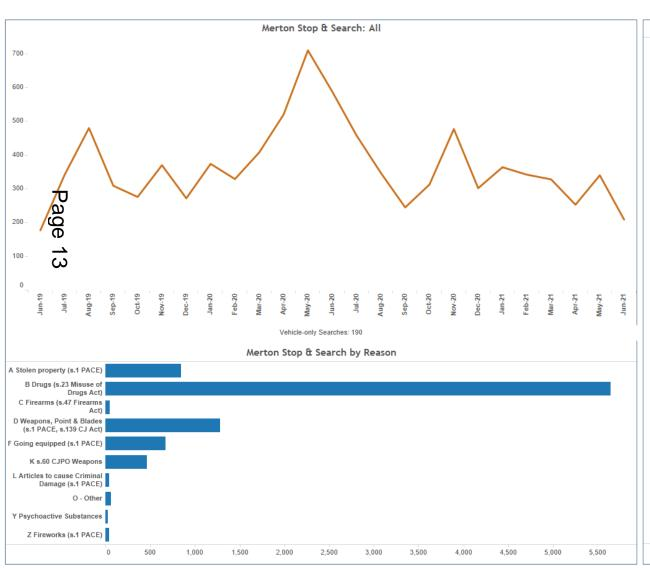


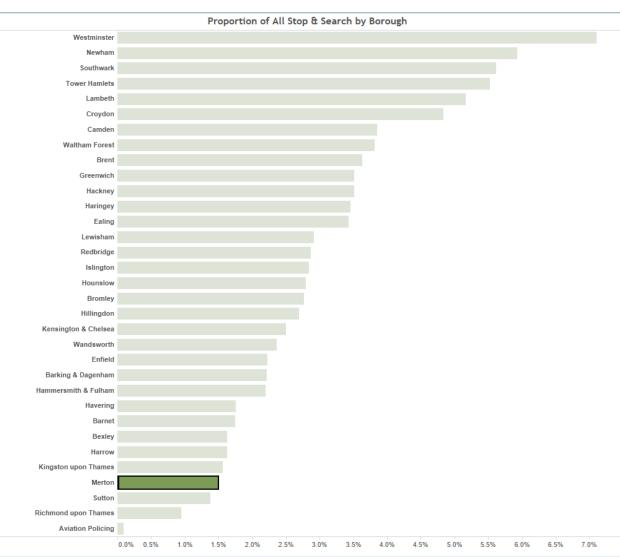
Merton Search Volume – June 2019 to June 2021

Non-Null Values Only

BCU or Borough Borough

Search Volumes for Reporting Period: June 2019 to end June 2021

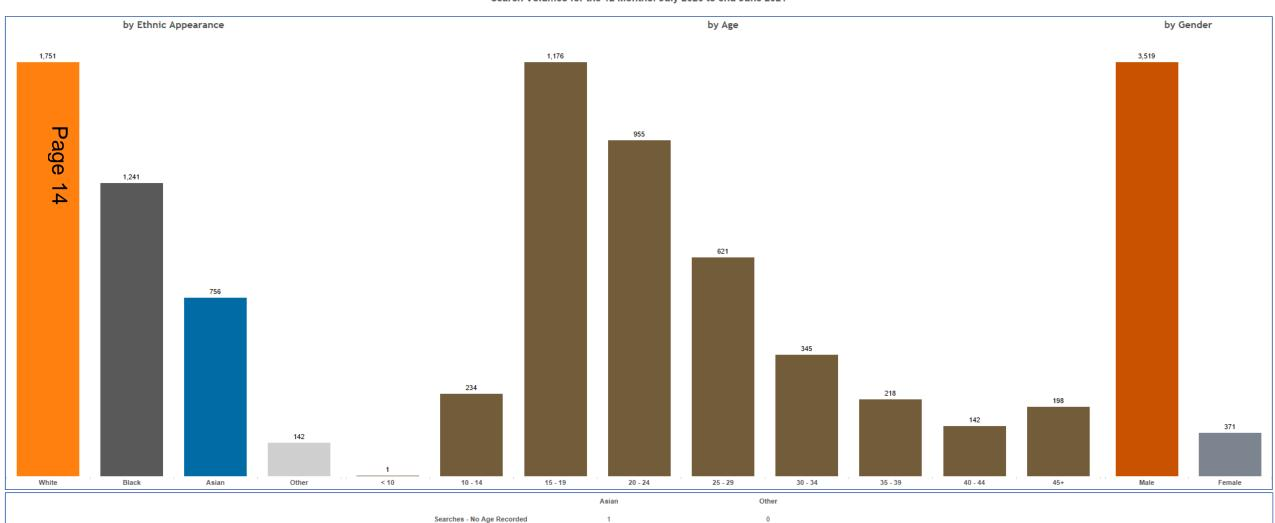




Merton Search Volume by Demographic

BCU or Borough	BOCU	Volume or per 1000 pop.
Borough	Merton	Volume

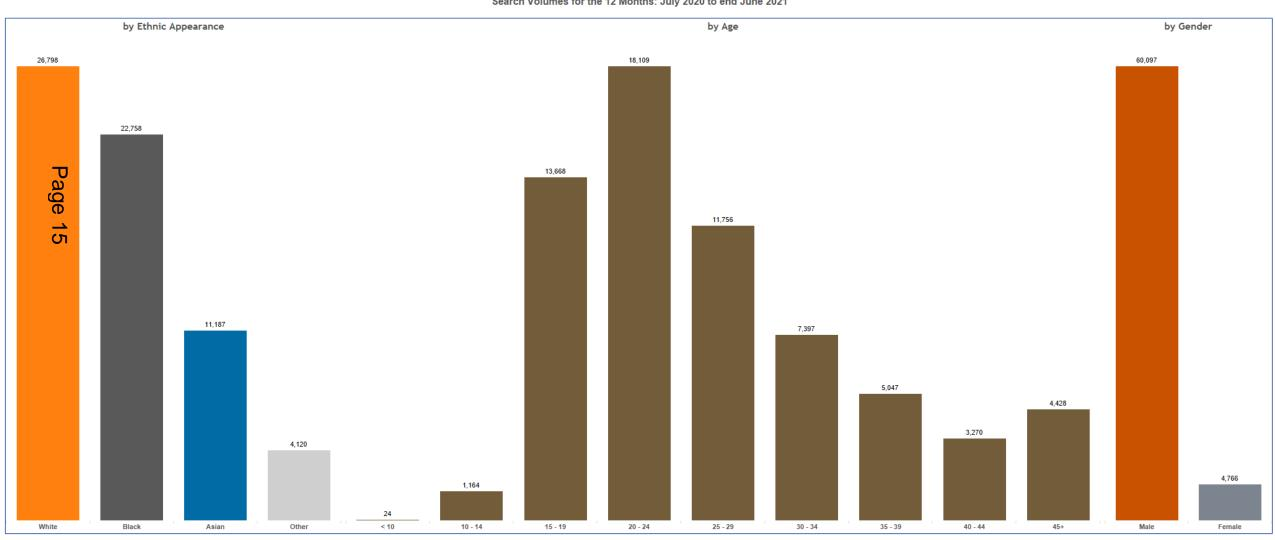
Search Volumes for the 12 Months: July 2020 to end June 2021



Merton Positive Outcome by Demographic

BCU or Borough	BOCU	Volume or per 1000 pop.
Borough	All	Volume

Search Volumes for the 12 Months: July 2020 to end June 2021



This page is intentionally left blank